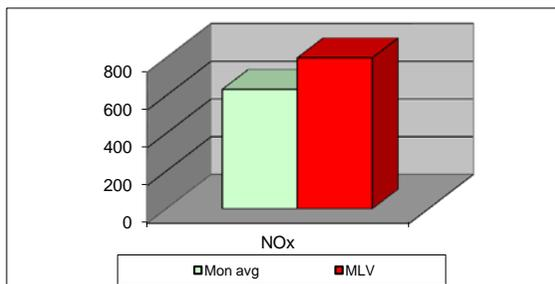
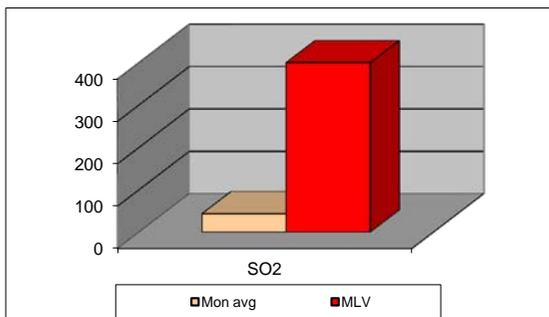
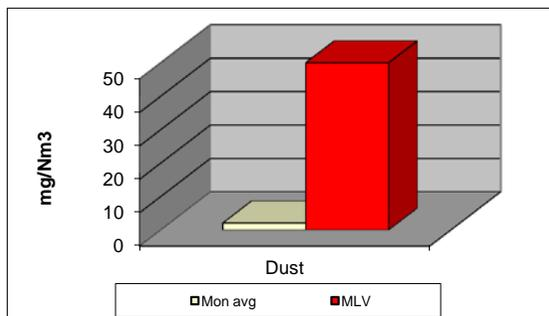




## MONTHLY REPORT FROM EMISSION MONITORING IN TITAN CEMENTARNICA USJE - KILN No.4



May 2014	Dust		SO <sub>2</sub>		NO <sub>x</sub>		Comments
	(mg/Nm <sup>3</sup> ) МДК 30mg/m <sup>3</sup>	МДК 30mg/m <sup>3</sup>	(mg/Nm <sup>3</sup> ) МДК 400mg/m <sup>3</sup>	МДК 400mg/m <sup>3</sup>	(mg/Nm <sup>3</sup> ) МДК 800mg/m <sup>3</sup>	МДК 800mg/m <sup>3</sup>	
01.05.2014	1,38	30	32,96	400	637,05	800	
02.05.2014	1,45	30	63,77	400	530,49	800	
03.05.2014	1,31	30	92,75	400	556,23	800	
04.05.2014	1,38	30	101,53	400	646,95	800	
05.05.2014	1,01	30	68,27	400	631,04	800	
06.05.2014	1,48	30	85,38	400	596,93	800	
07.05.2014	1,27	30	59,92	400	584,17	800	
08.05.2014	1,35	30	49,68	400	677,22	800	
09.05.2014	1,4	30	48,88	400	560,42	800	
10.05.2014	2,36	30	38,19	400	651,97	800	
11.05.2014	3,08	30	35,44	400	680,65	800	
12.05.2014	3,06	30	34,29	400	681,87	800	
13.05.2014	2,93	30	16,85	400	663,91	800	
14.05.2014	1,11	30	16	400	661,05	800	
15.05.2014	2,17	30	21,01	400	675,09	800	
16.05.2014	2,65	30	21,92	400	656,79	800	
17.05.2014	2,68	30	38,47	400	556,82	800	
18.05.2014	2,95	30	12,75	400	682,28	800	
19.05.2014	3,11	30	14,65	400	546,69	800	
20.05.2014	3,21	30	73,34	400	555,68	800	
21.05.2014	2,47	30	52,14	400	560,84	800	
22.05.2014	1,52	30	81,55	400	606,85	800	
23.05.2014	1,74	30	88,46	400	616,79	800	
24.05.2014	1,63	30	19,07	400	672,57	800	
25.05.2014	1,57	30	24,47	400	584,06	800	
27.05.2014	1,97	30	14,11	400	702,54	800	
28.05.2014	2,2	30	19,39	400	729,2	800	
29.05.2014	2,18	30	23,57	400	734,85	800	
30.05.2014	2,77	30	19,95	400	663,13	800	
31.05.2014	2,43	30	31,2	400	683,23	800	
<b>Average</b>	<b>2,06</b>	<b>50</b>	<b>43,33</b>	<b>400</b>	<b>632,91</b>	<b>800</b>	

**MLV: Maximum Limit Value**

Eplanations: The monthly average values are calculated on the half hour emissin values. Measured values of the concentrations are calculated at 10 vol. of O<sub>2</sub>  
 Results of the measurments are represented in Nm3 (Nm3 - T=273K, P=101,3kP, dry gas)c